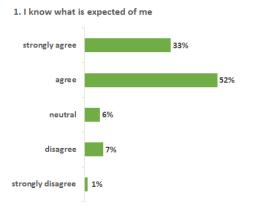


UNBC Faculty and Staff Opinion Survey, Spring 2016 Overall Results

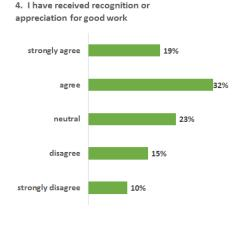


UNBC Faculty and Staff Opinion Survey Overall Results 2016: Engagement Items

| 1. In my department/p expected of me | rogram I know v | vhat is |
|--------------------------------------|-----------------|---------|
| | No. of | |
| | responses | % |
| strongly agree | 157 | 33% |
| agree | 242 | 52% |
| neutral | 28 | 6% |
| disagree | 34 | 7% |
| strongly disagree | 5 | 1% |
| no response to this | | |
| item | 3 | 1% |
| Total | 469 | 100% |

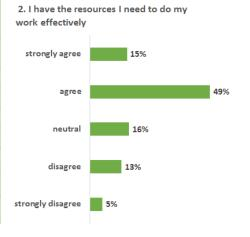


| 4. In my department/p have received recognit good work | | |
|--|-----------|------|
| | No. of | |
| | responses | % |
| strongly agree | 87 | 19% |
| agree | 151 | 32% |
| neutral | 106 | 23% |
| disagree | 72 | 15% |
| strongly disagree | 47 | 10% |
| no response to this | | |
| item | 6 | 1% |
| Total | 469 | 100% |



5. I have a supervisor or colleague who

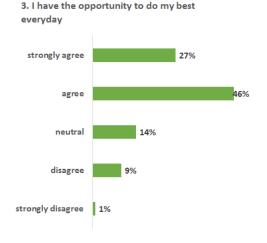
| 2. In my department/program I have the resources I need to do my work effectively | | | | |
|---|-----------|------|--|--|
| No. of | | | | |
| | responses | % | | |
| strongly agree | 71 | 15% | | |
| agree | 231 | 49% | | |
| neutral | 75 | 16% | | |
| disagree | 60 | 13% | | |
| strongly disagree | 24 | 5% | | |
| no response to this | | | | |
| item | 8 | 2% | | |
| Total | 469 | 100% | | |



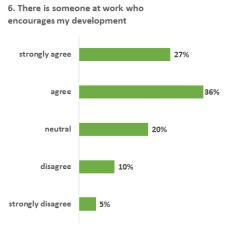
| 5. I have a supervisor or colleague who seems to care about me as a person | | | |
|--|------------------|------|--|
| | No. of responses | % | |
| strongly agree | 210 | 45% | |
| agree | 168 | 36% | |
| neutral | 54 | 12% | |
| disagree | 16 | 3% | |
| strongly disagree | 15 | 3% | |
| no response to this item | 6 | 1% | |
| Total | 469 | 100% | |

| seems to care abo | out me as a p | person | |
|-------------------|---------------|--------|-----|
| strongly agree | | | 45% |
| agree | | | 36% |
| neutral | 12% | 6 | |
| disagree | 3% | | |
| strongly disagree | 3% | | |

| 3. In my department/ opportunity to do my | | the | | | |
|--|-----|------|--|--|--|
| No. of responses % | | | | | |
| strongly agree | 128 | 27% | | | |
| agree | 218 | 46% | | | |
| neutral | 67 | 14% | | | |
| disagree | 44 | 9% | | | |
| strongly disagree | 4 | 1% | | | |
| no response to this item | 8 | 2% | | | |
| Total | 469 | 100% | | | |



| | No. of | |
|---------------------|-----------|-----|
| | responses | % |
| strongly agree | 126 | 27% |
| agree | 171 | 36% |
| neutral | 95 | 20% |
| disagree | 49 | 10% |
| strongly disagree | 23 | 5% |
| no response to this | | |
| item | 5 | 1% |

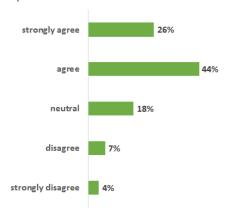




7. In my department/program, my opinions are valued

| | No. of responses | % |
|---------------------|------------------|------|
| | 400 | 250/ |
| strongly agree | 122 | 26% |
| agree | 207 | 44% |
| neutral | 84 | 18% |
| disagree | 31 | 7% |
| strongly disagree | 19 | 4% |
| no response to this | | |
| item | 6 | 1% |
| | | |
| Total | 469 | 100% |

7. In my department/program, my opinions are valued



8. The vision or purpose of my department/program makes me feel my job is important

| important | | |
|----------------------|------------------|------|
| | No. of responses | % |
| strongly agree | 128 | 27% |
| agree | 200 | 43% |
| neutral | 81 | 17% |
| disagree | 35 | 7% |
| strongly disagree | 21 | 4% |
| no response to | | 7/0 |
| this item | 4 | 1% |
| Total | 469 | 100% |

9. In my department/program, my colleagues are

No. of

responses

162

220

55

19

%

35%

47%

12%

4%

committed to doing quality work

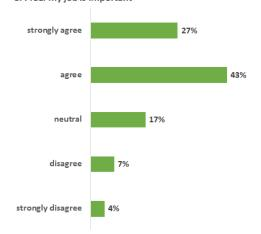
strongly agree

agree

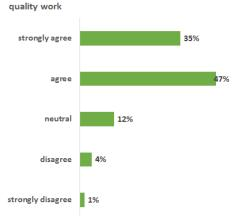
neutral

disagree

| 2 | l fool | my | ioh ie | imn | artant |
|---|--------|----|--------|-----|--------|



9. My colleagues are committed to doing



10. I have a close friend at work

| | No. of | |
|---------------------|-----------|------|
| | responses | % |
| strongly agree | 100 | 21% |
| agree | 172 | 37% |
| neutral | 114 | 24% |
| disagree | 57 | 12% |
| strongly disagree | 19 | 4% |
| no response to this | | |
| item | 7 | 1% |
| | | |
| Total | 469 | 100% |

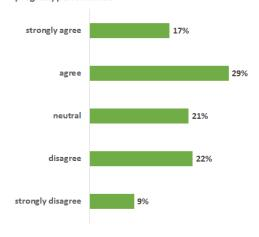
10. I have a close friend at work

| strongly agree | | | | 21 | 1% | |
|-------------------|---|------------|-----|----|-----|-----|
| agree | | | | | | 37% |
| neutral | | | | | 24% | |
| disagree | | | 12% | | | |
| strongly disagree | 4 | 1 % | | | | |

11. In the last six months, my supervisor has talked to me about my progress/performance

| | No. of responses | % |
|---------------------|------------------|------|
| strongly agree | 79 | 17% |
| agree | 138 | 29% |
| neutral | 98 | 21% |
| disagree | 102 | 22% |
| strongly disagree | 44 | 9% |
| no response to this | _ | -0/ |
| item | 8 | 2% |
| Total | 469 | 100% |

11. My supervisor has talked to me about my progress/performance



12. This past year I have had opportunities to learn and grow

| | No. of responses | % |
|--------------------------|------------------|------|
| strongly agree | 130 | 28% |
| agree | 185 | 39% |
| neutral | 79 | 17% |
| disagree | 43 | 9% |
| strongly disagree | 25 | 5% |
| no response to this item | 7 | 1% |
| | | |
| Total | 469 | 100% |

12. This past year I have had opportunities to learn and grow

strongly agree 28%

agree 39%

neutral 17%

disagree 9%

strongly disagree 5%



strongly disagree 7 1% no response to this item 6 1% Total 469 100%

Institutional Values - We honour and...

1. Enrich the environment for others through our individual contributions

| individual contributions | | |
|--------------------------|------------------|------|
| | No. of responses | % |
| Strongly agree | 57 | 12% |
| Agree | 238 | 51% |
| Neutral | 112 | 24% |
| Disagree | 38 | 8% |
| Strongly disagree | 11 | 2% |
| No response to this item | 13 | 3% |
| Total | 469 | 100% |
| | | |

2. Are supportive, honest and transparent in all our

No. of responses

28

136

134

107

54

10

469

%

6%

29%

29%

23%

12

2%

100%

interactions

Strongly agree

Agree

Neutral

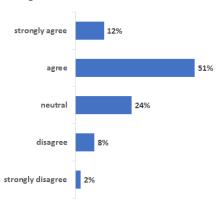
Disagree

Strongly disagree

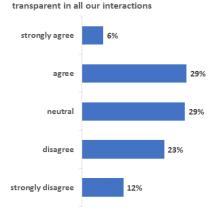
No response to this item

Total

| 1. | Enrich | the enviro | nment fo | r others |
|----|--------|-------------|------------|----------|
| th | rough | our individ | ual contri | butions |



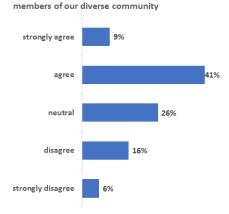
2. Are supportive, honest and



3. Respect the contributions of all members of our

| diverse community | | |
|--------------------------|------------------|------|
| | No. of responses | % |
| Strongly agree | 44 | 9% |
| Agree | 194 | 41% |
| Neutral | 120 | 26% |
| Disagree | 74 | 16% |
| Strongly disagree | 27 | 6% |
| No response to this item | 10 | 2% |
| Total | 469 | 100% |

3. Respect the contributions of all



4. Confront problems and issues openly and constructively

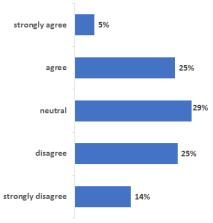
| | No. of responses | % |
|--------------------------|------------------|------|
| Strongly agree | 23 | 5% |
| Agree | 116 | 25% |
| Neutral | 135 | 29% |
| Disagree | 119 | 25% |
| Strongly disagree | 65 | 14% |
| No response to this item | 11 | 2% |
| Total | 469 | 100% |

| 3. Support innovation, cre | activity and hisk-taking | |
|----------------------------|--------------------------|------|
| | No. of responses | % |
| Strongly agree | 30 | 6% |
| Agree | 152 | 32% |
| Neutral | 169 | 36% |
| Disagree | 71 | 15% |
| Strongly disagree | 36 | 8% |
| No response to this item | 11 | 2% |
| Total | 469 | 100% |

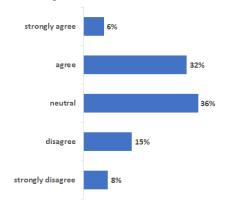
6. Celebrate our successes and learn from our failures

| | No. of responses | % |
|--------------------------|------------------|------|
| Strongly agree | 28 | 6% |
| Agree | 187 | 40% |
| Neutral | 141 | 30% |
| Disagree | 81 | 17% |
| Strongly disagree | 23 | 5% |
| No response to this item | 9 | 2% |
| Total | 469 | 100% |

4. Confront problems and issues openly



5. Support innovation, creativity and risk-taking



6. Celebrate our successes and learn from our failures

